SANGAMO

PSB₂

Powersaver Boost Runback Timer

The latest ESP product manuals can be found on-line:



• Ideal for applications that need short term operating times • 30 mins, 1 hour and 2 hour boost periods

The Powersaver Boost is a simple to use, multi application time switch. Although primarily used for the control of water heating, the PSB2 can also be used for a multitude

of applications including the control of panel heaters,

• Fits directly onto a single gang pattress box

security lighting or combi boilers.

• Switches appliance off automatically after boost period

2. Specifications:

- Contact Rating: 16A Resistive 240V a.c. 2A LED Lighting 240V a.c.
- Supply: AC220~240V 50/60 Hz
- Terminals: suitable for max. 2.5 mm² flexible and 4.0 mm² fixed cabling
- Dimension: 86*86*35mm
- Operation Temperature: -10°C~40°C

Please Note: This is a Class 2 product

3. Front View and Back View (Fig. 1 and Fig. 2)

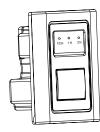


Fig.1 Front View

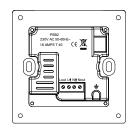


Fig.2 Back View

4. Wiring Diagram

1. Features:

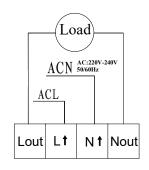
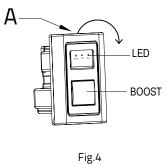


Fig.3 Wiring Diagram

5

5. Installation Guide:

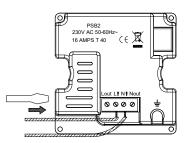
5.1 Flip open front plate from position A



5.2 Wire in accordance with the Wiring diagram

and Terminal markings.

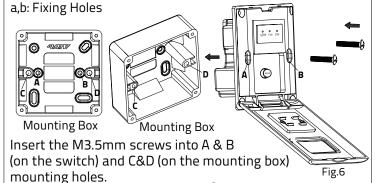
Input Voltage: AC220V-240V 50/60Hz



(Installation must be by a suitably qualified person in accordance with the latest IEE wiring Regulations.

Provision must be made in the fixed wiring for a means of disconnection from the supply having a contact separation of at least 3mm on all poles. This can be provided by the consumer unit.

5.3 Fixing the mounting box on the wall and secure the unit to the mounting box with the 3.5mm screws provided.

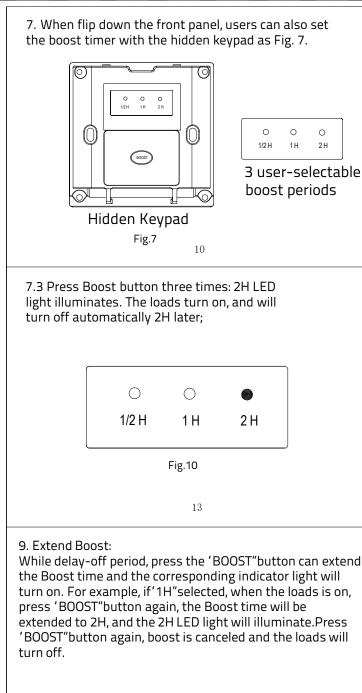


6. Operation Guide:

The Powersaver Boost offers 3 options for the on period duration using the BOOST button or the hidden BOOST button behind front plate.

Press once = 30 mins Press twice = 1 hour Press three times = 2 hour Press four times = Cancel function

Duration can be extended or cancelled by successive presses.

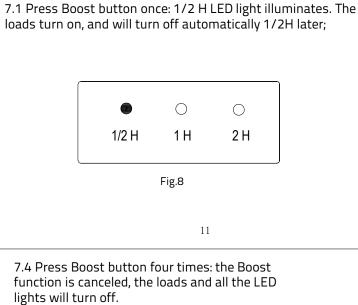


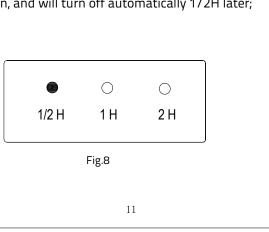
0

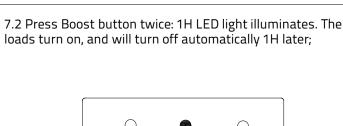
1 H

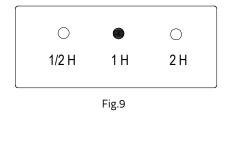
0

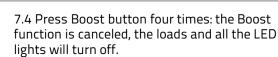
2 H

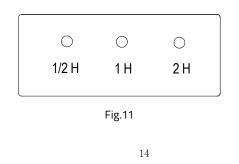






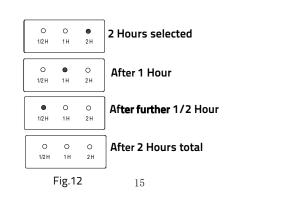






8. While the Boost timer is active the indicator light will change to show the maximum remaining time; e.g. 2 Hours selected.

12



While delay-off period, press the 'BOOST"button can extend the Boost time and the corresponding indicator light will turn on. For example, if '1H" selected, when the loads is on, press 'BOOST"button again, the Boost time will be extended to 2H, and the 2H LED light will illuminate. Press 'BOOST"button again, boost is canceled and the loads will



Elite Security Products Unit 7, Target Park, Shawbank Rd, Lakeside, Redditch, B98 8YN

Telephone: 01527 51 51 50 Fax: 01527 51 51 43 Email: info@espuk.com Web: www.espuk.com

E&OE - Errors and omissions excepted. K19

Date Issued	Issue No	Description
24/09/2019	A30-PSB2-01-1	Initial Issue